## MODECOM

## **MODECOM FREEWAY SX2**

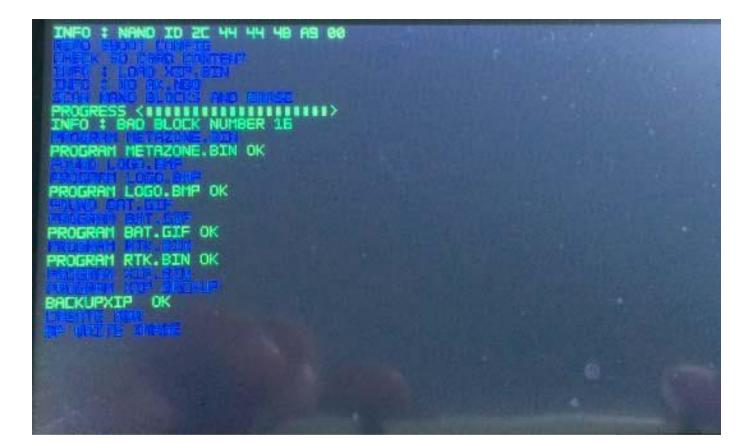
Firmware updates >>> Windows CE 6.0

- Charge navigation before updating
- Updating erases all data from the device
- Carry out update process according to the instructions
- To run update process a microSD card is required
- 1. Prepare a microSD memory card. The files will be loaded on it
- 2. Download from the link below compressed file and the extract all files to the microSD card

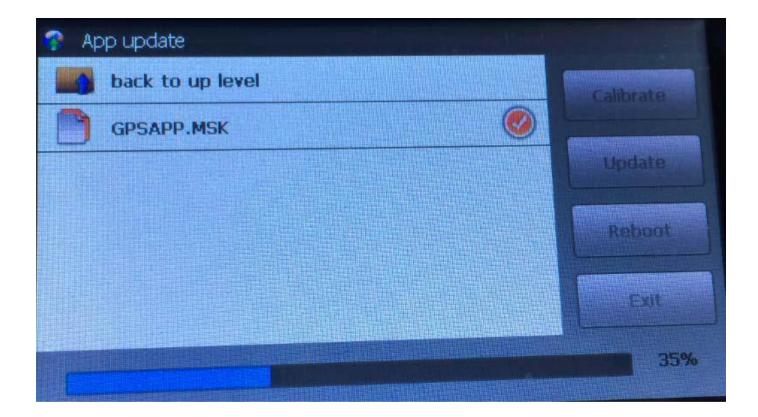
http://freetab.eu/softy/ENG/Navigation/FreeWAY\_SX2/Firmware/Firmware\_freeway\_sx2.zip

- 3. Place the microSD card in the navigation
- 4. Start the device and wait for the start of the screen calibration, calibrate the screen

INFO : NAND ID 2C 44 44 48 A9 00 FIELK SC CARD FORTER AND INFO : LORD XTP. BEN PROGRESS ( INFO EXAMP PROGRAM METAZONE.BIN OK FIELD AND AND AND PROGRAM BAT.GIF OK PROGRAM RAT.GIF OK PROGRAM RAT.BIN OK PROGRAM RAT.BIN OK

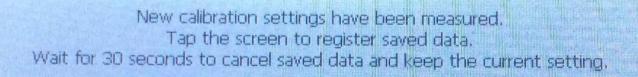






Carefully press and briefly hold stylus on the center of the target. Repeat as the target moves around the screen.

4



Time limit : 29 sec



Update complete, thank you for the execution of the procedure